



\$1.25 Trillion Assets

10 Million Plan Participants

Plan Participants

120,000 Plans

Team Members







Investment Support



Money Manager Research



TDF Analysis



Sales and Marketing Support



Business Development Support



Corporate Sales Support \$15B and growing!



Training and Support



Live Tech Support



Practice Management



Exclusive Events



Technology Innovation

REGIONAL SUMMITS 2024



Service Provider Summary Transamerica Current Provider Transamerica John Hancock **FiduciaryPATH Product Name** PRODUCT Fidelity Advisor Signature Exchange TRADITIONAL Exchange Traditional TPA TPA NAME Pentegra FuturePlan FuturePlan 3(16) Administrative FuturePlan Flexible Fiduciary 3(21), ABC Advisory fiduciaryPATH fiduciaryPATH fiduciaryPATH Pooled Plan Provider*** Pentegra

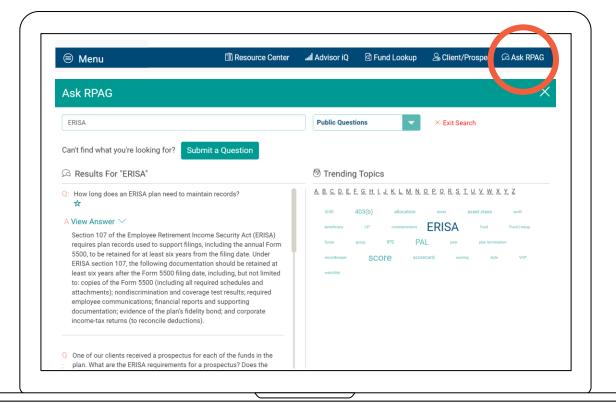
RFP Express



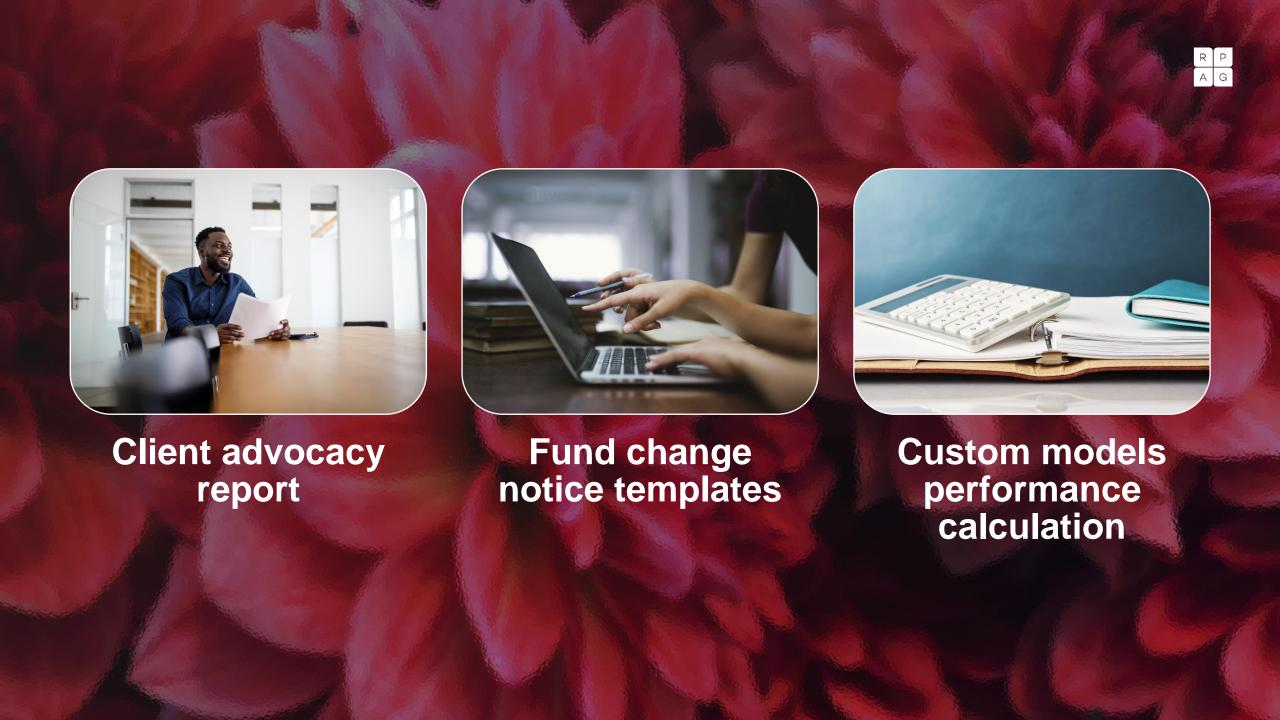
esults				
	Importance	Current Plan	IRA	Result
Fees and Expenses	High	1.21% Based on National Average	0.25%	Rollover
Available Investments	High	Open Arch	Open Architecture	Rollover
Tax Considerations	Medium	Medium Benefit	High Benefit	Rollover
RMD Considerations	Medium	Medium Benefit	High Benefit	Rollover
Other Considerations	Medium		Financial Planning, Investment Management, Tax Planning, Insurance Planning, Retirement Income/Distribution Planning,	Rollover
ecommendation				

Rollover Ready





Ask RPAG



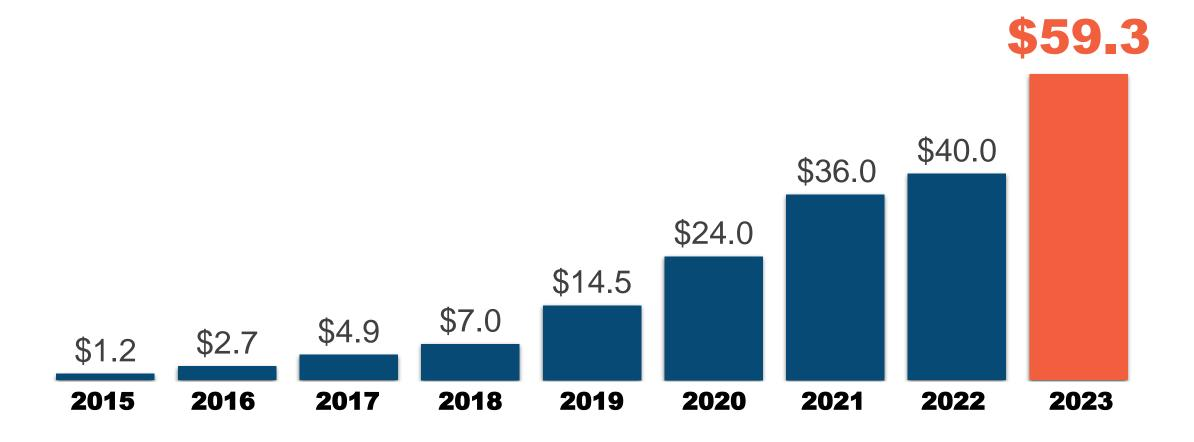
Investment Innovation

REGIONAL SUMMITS 2024





Total Custom Solutions CIT Growth (in billions)



2024





LORD ABBETT"

PGIM

WESTERNASSET



International Blend

Fidelity



flexPATH STRATEGIES

T.RowePrice



THANKS TO OUR PARTNERS!

- ✓ Trends
- √ Value-add resources
- √ Technical knowledge
- ✓ Referral sources, people looking to change firms
- ✓ Partners are friends!

EMERALD

BlackRock®



PIMCO









